### DAYLESFORD

FOOD PHOTOGRAPHY WORKSHOP 2023 \$3,880





#### ACCOMMODATION 4 Days staying at a lovely farmhouse in the country

# 3


**COOL GEAR** Play with some groovy lenses and fancy flash kits





5 INDULGENCE ENJOY SERIOUS PAMPERING WITH SHELLIE'S RECIPE COLLECTION





# **2023 WORKSHOP SCHEDULE**

- May 5 Drive yourself to Daylesford 11am – Check-in 1pm – Lunch + Shoot @ The Farmhouse Introduction to Light, Styling and Processing 2pm – Dinner @ The Farmhouse 7pm May 6 Breakfast 8am Advanced Techniques with Tilt-Shift, Flash and Tethering 9am – Lunch + Shoot @ The Farmhouse 1pm - Kanelbulle Shoot Session 3pm – Dinner @ The Farmhouse 7pm May 7 8.am – Breakfast Prop Shop at the Daylesford & The Mill Market 9am Lunch + Shoot @ The Farmhouse 1pm – Pigs and Paddocks 3pm – Dinner @ The Farmhouse 7pm May 8 Breakfast 8am Berry Shoot 9am
  - 10am Departure from the farmhouse

EVERYTHING is included in the workshop,

EVENT ITTING IS INCLUDED IN THE WORKSHUPP even the Wine! Bring Your Japtop and cameta, but here existent with come of the

but have a tinker with some of the

professional gear as well.

We want you to relax and embrace the charms we want you to relax and emplace the charms of Daylesford, fully. All arrangements are taken

care of once you arrive at the accommodation.

From espresso at breakfast to pinot with dinner. Love the experience of learning with



# PHOTOGRAPHIC STYLE

Processing RAW files is about transforming your images to suit your creative style. Dark and moody? Light and bright? Mellow blacks? Subtle tones?

We're all on unique creative paths and so we all need unique creative options. Shellie and Ewen want to help you take control of processing RAW files to take control of your inspiration.





# **YOUR CAMERA**

This is not a workshop restricted to professional cameras, we invite everyone and anyone who simply wants to enjoy their food and photography.

Whatever camera you have, it doesn't matter, we can help you make the most of it. Having the right lens to match your camera is important, so we help you before the workshop to ensure you have a suitable lens to maximise your experience.

Smaller sensor cameras such as the Lumix Gseries models are also fine, we just need to ensure you have the right lens to achieve the equivalent of 50mm and with a low f-stop for shallow depth of field.

### QUIET Immersion

You can't absorb everything you want to learn in the space of a one day workshop. You need quality time and a little space to take it all in.

Once a year we create this unique space for our guests, where they can immerse themselves in the magic of photography without the usual daily distractions.

Leave your world behind for just a few days and treat yourself.





# **TECHNICAL** + **CREATIVE**

This is a chance to find your bridge between the technical challenges of shooting high quality food imagery and your creative inspiration.

Feed both sides of the brain with hands-on expertise with styling, prop selection, camera equipment, advice on lenses, lighting design, plus professional techniques for processing RAW files to achieve publication quality pics.



## YOUR LAPTOP

Capturing photos is only half the job; processing the RAW files is the other half. The month before arriving in Daylesford we'll remind you to download a trial copy of Capture One or Lightroom. We'll show you the rest.

We'll be devoting special attention to the presentation of your photos, not just shooting them. Making your images work well in a layout for print or digital is the next step beyond processing a file. Think of this as a chance to build a folio, presenting a range of skills or building a collection tailored to a stylistic theme.

# THE LIGHT

We focus a lot during this workshop on how to work with light, and how to make it work for you. Photography is not really about cameras at all, it's about light.



### SLOW BURN

Every year this workshop is new and unique – It's never the same twice. Like the menu at a great restaurant, it evolves over time.

We've run them at many locations now, since the first one in 2010, from King Valley to Agrarian Kitchen in Hobart. We even use a few different farmhouses around Daylesford, depending on the year.

The core of the workshop is simple, but as technology and trends move forward, so do we.

# COMPOSITION + COLOUR


There is a dance between styling a scene and capturing an image. We step through the art of composition and give you some useful tools to help you build from scratch.



# LIFE SIZE Photography

It's a feature of this workshop that we make prints of our captures every day, as we watch our skills develop. When see your work printed at scale, only then do you appreciate just how good your camera and compositions really are.






# ACCOMMODATION

The workshop price is based on single room accommodation in a lovely farmhouse near Daylesford.

Over the years we have used quite a few different farms for this workshop and we like to mix it up. Some rooms can be a little fancier than others, so we offer the best rooms to the first people who book.

Sometimes we use a farmhouse where we need two people to twin-share instead of everyone having a single room, in which case we offer a 10% discount to the people who share a room.



# **GONE BUSH**

Food photography is not always about what's on the plate. This workshop makes a few stops in the region to search out those farm fresh ingredients, and local characters, that make Daylesford a gourmet region. Documenting the story of food from farm gate to kitchen makes for a more detailed and varied experience.



# YOUR STYLIST IRON CHEF SHELLIE

Recipe developer, food stylist and photographer. Shellie has nearly a decade of experience delivering premium quality images and content for her clients and online presence, and now shoots and styles with some of Australia's best chefs and brands.

Shellie has a rare depth of knowledge in food, from the garden to the kitchen to the table to the camera. And everything she does comes with a giggle and a smile. Let Shellie show you how to turn a cake into a work of art with just a props and a little flair and a dash of patience.

#### ironchefshellie.com

IRON CHEF SHELLIE



# YOUR PHOTOGRAPHER EWEN BELL

Travel photographer, journalist and former "editor at large" for Digital Photography magazine. Ewen photographs for Food & Travel UK, Lonely Planet Traveller UK, Luxury Travel, Vacations & Travel and several other publications in any given year.

Ewen will share his knowledge on how to turn photography into a successful career, or cultivate the joy of following a journey of love. We welcome professionals on these workshop who want to talk about career development. Sharing is caring.

#### ewenbell.com



